ANZ-Roy Morgan Australian Consumer Confidence Media Release

6 July 2021



This is not personal advice nor financial advice about any product or service. It does not take into account your financial situation or goals. Please refer to the Important Notice

Contributors

David Plank Head of Australian Economics +61 2 8037 0029 David.Plank@anz.com

Arindam Chakraborty Junior Economist Arindam.Chakraborty@anz.com

Contact research@anz.com Follow us on Twitter @ANZ_Research @davidplank12

Series available at **Bloomberg** AU: ALLX AUANZ <GO> NZ: ALLX NZANZ <GO>

Previous reports available to subscribers on ANZ Live

Confidence drops sharply on lockdowns

- Consumer confidence dropped by 3.9% as a number of regions across the nation remained under a lockdown or with significant restrictions as the states attempted to contain the new COVID outbreak.
- All the subindices registered a fall. 'Current financial conditions' fell 2.6%, while 'future financial conditions' softened 1.9%.
- 'Current economic conditions' declined 7.0%, with the proportion of people expecting 'good times' for the economy less than those expecting 'bad times' for the first time since April. 'Future economic conditions' dropped 4.1%.
- `Time to buy a major household item' decreased by 4.4%. `Weekly inflation expectations' fell by 0.3ppt to 3.8%, with the four-week moving average down 0.1ppt to 4.0%.

ANZ-Roy Morgan Consumer Confidence and inflation expectations

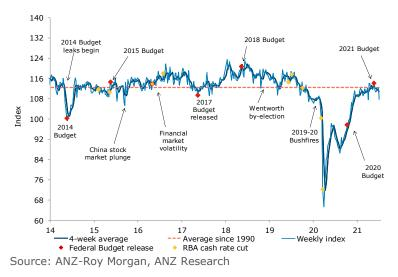
Last weekend (3-4 Jul)	Weekly change, %	Four-week average	Monthly average since 1990	Inflation expectations (four-week ma)
107.8	-3.9%	110.9	112.6	4.0%

This weekly ANZ-Roy Morgan Australian Consumer Confidence Rating is based on 1,510 interviews conducted online and over the telephone on the weekend. Not seasonally adjusted. Further data history on page 6.

ANZ Head of Australian Economics, David Plank, commented:

Consumer confidence dropped 3.9% over the past week to its lowest level since the first week of April. The fall came as lockdowns and restrictions broadened across a number of states to control the spread of the more infectious Delta variant of the pandemic. The drop in sentiment wasn't confined to those areas directly impacted by restrictions. For instance, while it fell by 8.9% in Sydney it also declined by 1.6% in the rest of NSW. Confidence fell in most other cities as well: Brisbane (-7.7%), Melbourne (-2.7%) and Adelaide (-6.5%). With the lockdowns in Brisbane and Perth coming to an end, we can expect confidence, and consumer spending, to rebound reasonably quickly given past experience, but much will depend on whether restrictions in Sydney are able to be eased.

Figure 1. Confidence falls 3.9%



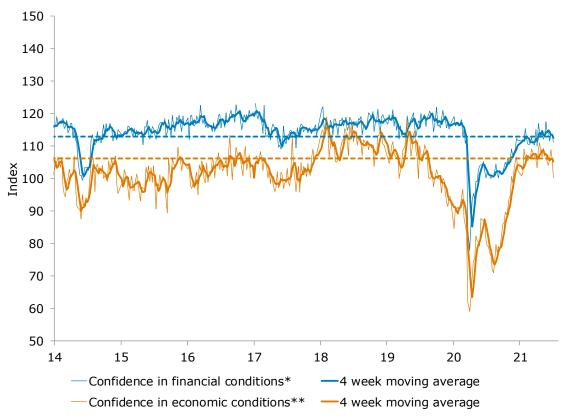


Figure 2. Both financial and economic conditions declined

Source: ANZ-Roy Morgan

Note: *Financial conditions index is an average of 'financial situation compared to a year ago' and 'financial situation next year' sub-indices. **Economic conditions index is an average of 'economic conditions in 12 months' and 'economic conditions in five years' sub-indices.

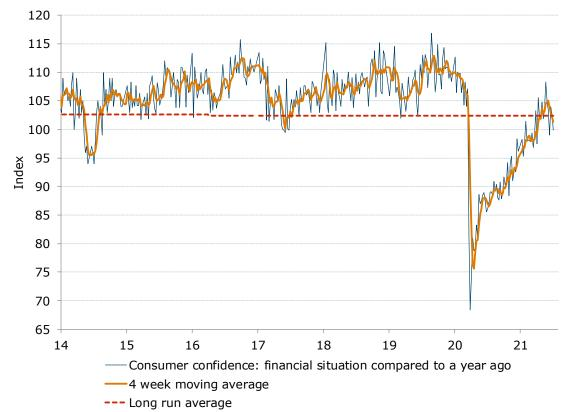


Figure 3. 'Current financial conditions' decreased by 2.6%

Source: ANZ-Roy Morgan



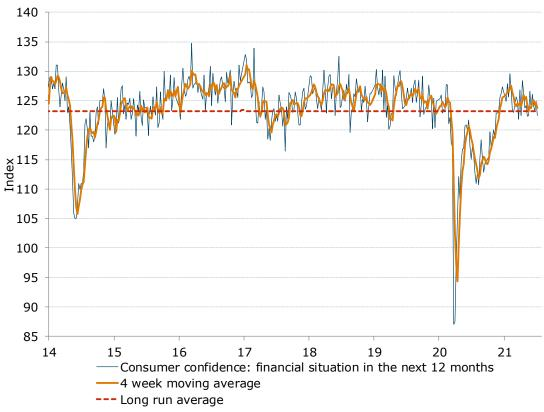
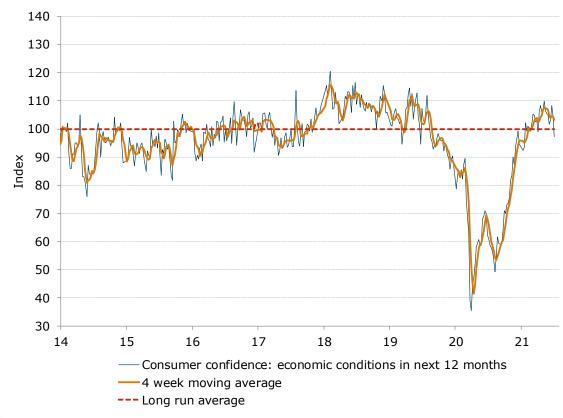


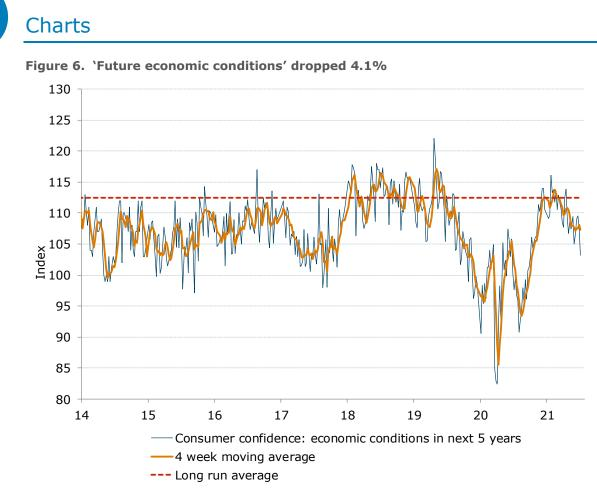
Figure 4. 'Future financial conditions' softened 1.9%

Figure 5. 'Current economic conditions' plunged 7.0%



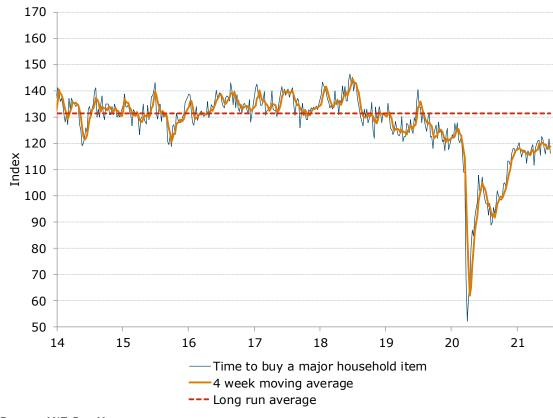
Source: ANZ-Roy Morgan

Source: ANZ-Roy Morgan



Source: ANZ-Roy Morgan

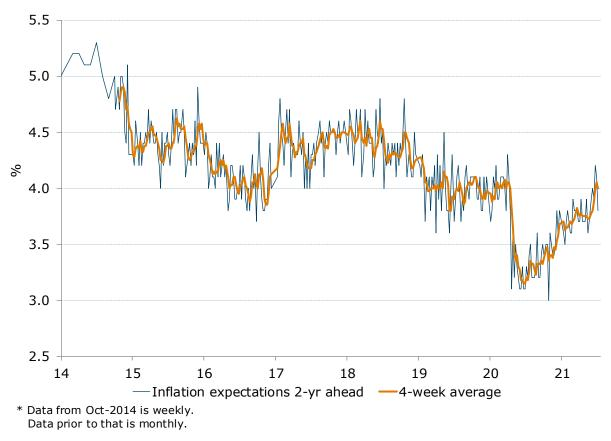




Source: ANZ-Roy Morgan

Charts

Figure 8. Weekly inflation expectations rate fell 0.3ppt to 3.8%, with the four-week moving average down 0.1ppt to 4.0%



Source: ANZ-Roy Morgan



Table 1. ANZ-Roy Morgan Australian Consumer Confidence

		4-week	1. Financial	2. Financial 3. Economic		4. Economic	5. Time to	Inflation expectations 6. Inflation
	Last week	4-week moving average	situation compared to a year ago	2. Financial situation next year	3. Economic conditions next year	conditions next 5 years	buy a major household item	expectations 2-year ahead (%)
ince	115	-	102	124	103	113	132	-
avg	124	-	101	127	124	130	139	5.7
avg	114	-	97	117	101	116	140	6.0
avg	113	-	99	118	97	113	138	5.8
avg	119	-	104	128	106	118	139	5.0
avg avg	111 112	-	104 107	121 124	94 94	106 106	132 131	4.9 4.4
avg	112	-	109	124	99	108	131	4.4
avg	114	-	105	124	100	105	135	4.4
avg	119	-	108	126	109	113	135	4.4
avg	114	-	109	126	101	109	126	4.0
n-20	97.0	95.1	88.5	120.0	69.0	105.7	101.7	3.1
n-20	97.5	96.4	88.9	121.7	70.8	103.0	103.0	3.3
n-20	97.5	97.6	87.4	117.3	69.7	105.8	107.2	3.1
n-20	93.0	96.3	85.5	115.1	62.3	100.3	102.0	3.1
-20	92.1	95.0	86.1	117.3	60.9	97.6	98.8	3.3
I-20	91.6	93.6	87.1	115.7	58.8	99.4 06 7	96.9	3.2
I-20	90.7 89.0	91.9 90.9	89.1 89.0	112.8 111.0	57.9 56.5	96.7 95.9	96.8 92.7	3.4 3.5
g-20	88.6	90.9	88.5	112.8	53.6	90.8	97.2	3.2
j-20	86.5	88.7	90.9	110.7	49.2	92.8	88.8	3.2
g-20	88.6	88.2	89.2	115.3	54.4	94.3	89.7	3.2
g-20	92.7	89.1	90.4	118.4	61.5	98.0	95.4	3.3
g-20	90.2	89.5	88.1	115.2	59.3	95.4	93.1	3.6
b-20	91.1	90.7	87.6	112.9	58.9	99.3	96.7	3.2
p-20	92.4	91.6	90.8	114.3	59.2	96.1	101.8	3.2
p-20	93.5	91.8	87.9	114.8	64.2	100.8	99.9	3.4
p-20	95.0	93.0	88.8	115.1	70.8	101.3	98.9	3.5
t-20	95.7	94.2	91.7	115.4	70.0	102.9	98.4	3.4
t-20	97.7	95.5 06.6	90.3	119.7	73.2	106.1	98.9	3.5
t-20 t-20	98.1 99.7	96.6 97.8	91.0 94.2	117.2 118.6	73.5 75.4	104.3 105.4	104.6 105.0	3.5 3.0
/-20	99.9	98.9	88.4	120.1	81.7	105.4	103.0	3.6
/-20	103.1	100.2	93.8	118.7	83.2	106.3	113.3	3.5
v-20	106.6	102.3	95.3	122.9	90.0	111.4	113.1	3.4
v-20	104.5	103.5	91.0	122.9	87.1	110.2	111.3	3.4
v-20	107.5	105.4	93.1	123.1	93.7	111.8	116.0	3.5
c -20	109.3	107.0	92.5	125.6	96.4	114.0	117.7	3.8
c-20	111.2	108.1	98.4	126.2	99.2	114.0	118.0	3.6
c-20	109.0	109.3	96.2	127.3	94.6	110.6	116.3	3.8
n-21	108.9	109.6	98.2	124.9	92.4	109.1	120.1	3.6
n-21	108.7	109.5	95.3	127.9	93.5	109.6	117.2	3.5
n-21 n-21	111.2 112.1	109.5 110.2	97.6 101.4	125.7 129.6	102.0 99.3	116.1 113.3	114.8 117.0	3.7 3.8
n-21)-21	112.1	110.2	97.9	129.6	99.3 101.0	113.3	117.0	3.8
b-21	109.9	111.2	98.1	123.3	99.2	111.8	117.4	3.6
b-21	109.2	110.7	98.0	123.0	99.2	113.6	112.4	3.6
b-21	110.3	110.2	97.8	124.3	101.6	110.6	117.1	3.9
r -21	111.9	110.3	99.3	125.7	105.3	112.9	116.2	3.8
ir-21	110.9	110.6	96.8	125.0	104.7	111.7	116.3	3.8
r-21	110.4	110.9	98.9	121.8	102.6	110.8	118.2	3.8
r-21	112.3	111.4	103.3	126.8	103.1	108.5	119.6	3.7
r-21	107.7	110.3	97.5	122.5	99.1	107.7	111.7	3.7
r-21	114.1	111.1	105.6	128.4	106.1	112.5	118.1	3.9
r-21	114.0	112.0	102.0	126.4	108.2	113.9	119.7	3.7
r-21 /-21	112.4 112.7	112.1 113.3	102.5 104.8	123.8 124.2	105.9 106.8	109.2 106.7	120.8 121.1	3.7 3.7
/-21	112.7	112.7	104.8	124.2	109.8	108.7	121.1	3.9
y-21	112.5	112.7	101.9	122.4	109.8	108.0	122.5	3.6
/-21	112.5	112.5	105.5	126.6	105.5	109.4	122.5	3.7
y-21	111.4	112.4	105.0	123.6	105.0	105.0	118.4	3.9
-21	110.7	112.2	103.4	126.1	101.7	106.6	115.8	4.0
n-21	111.0	111.8	99.0	124.2	103.1	109.0	119.6	3.9
n-21	112.4	111.4	103.9	123.2	108.2	109.5	117.5	4.2
n-21	112.2	111.6	102.6	124.9	104.5	107.6	121.6	4.1
-21	107.8	110.9	99.9	122.5	97.2	103.2	116.2	3.8

Source: ANZ-Roy Morgan



[4 April 2019]

This publication is published by Australia and New Zealand Banking Group Limited ABN 11 005 357 522 ("ANZBGL") in Australia. This publication is intended as thought-leadership material. It is not published with the intention of providing any direct or indirect recommendations relating to any financial product, asset class or trading strategy.

The information in this publication is not intended to influence any person to make a decision in relation to a financial product or class of financial products. It is general in nature and does not take account of the circumstances of any individual or class of individuals. Nothing in this publication constitutes a recommendation, solicitation or offer by ANZBGL or its branches or subsidiaries (collectively "ANZ") to you to acquire a product or service, or an offer by ANZ to provide you with other products or services. All information contained in this publication is based on information available at the time of publication. While this publication has been prepared in good faith, no representation, warranty, assurance or undertaking is or will be made, and no responsibility or liability is or will be accepted by ANZ in relation to the accuracy or completeness of this publication or the use of information contained in this publication. ANZ does not provide any financial, investment, legal or taxation advice in connection with this publication.