ANZ-Roy Morgan Australian Consumer Confidence Media Release

16 July 2019

ANZ 😯

This is not personal advice. It does not consider your objectives or circumstances. Please refer to the Important Notice.

Contributors Bansi Madhavani Economist +91 80 6795 0595 Bansi.Madhavani@anz.com

David Plank Head of Australian Economics +61 2 8037 0029 David.Plank@anz.com

Follow us on Twitter @ANZ_Research

Contact research@anz.com

Series available at Bloomberg AU: ALLX AUANZ <GO> NZ: ALLX NZANZ <GO>

Previous reports available to subscribers on ANZ Live

Modest decline in confidence

- Confidence was down 1.5% last week, following a decline of 1.1% the previous week. All of the confidence sub-indices were down, with the exception of a flat 'time to buy' reading.
- Current finances declined by 2.7%, while future finances dropped by 1.5%. This compares to up-ticks of 3.7% and 1.3% respectively for the previous week.
- The economic conditions sub-indices were also down; with current economic conditions falling 1% and future economic conditions dropping by 2.6%. This week's moderation comes on the back of falls of 3.6% and 1.7% respectively last week.
- The 'Time to buy a major household item' was unchanged. The four-week moving average for inflation expectations was flat at 4%.

ANZ-Roy Morgan Consumer Confidence and inflation expectations

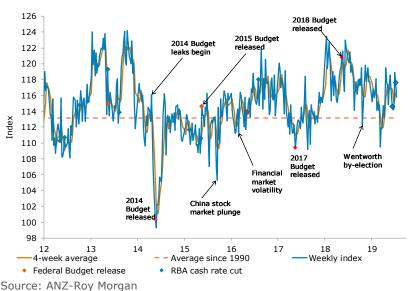
Last week (13-14 Jul)	Weekly change, %	Four-week average	Monthly average since 1990	Inflation expectations (four-week ma)
115.8	-1.5%	116.7	113.1	4.0%

Data collected last weekend (Saturday and Sunday), based on around 1,000 face-toface interviews. Not seasonally adjusted. Further data history on page 6.

ANZ Head of Australian Economics, David Plank, commented:

"Confidence was down modestly for a second week. The developments in the week were mixed. The NAB monthly business survey remained soft, though some of the details on the labour market were better. The strong bounce in ANZ Job Ads was not reflected in consumer sentiment. On a lighter note, the disappointing (for Australians) outcome of the England-Australia cricket world cup match could have dented the confidence of some respondents. More seriously, it is pleasing that overall confidence remains above average with respondents still reasonably positive about their own financial circumstances."

Moderation in confidence level





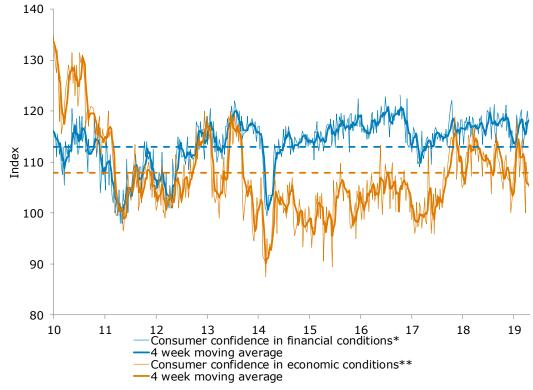
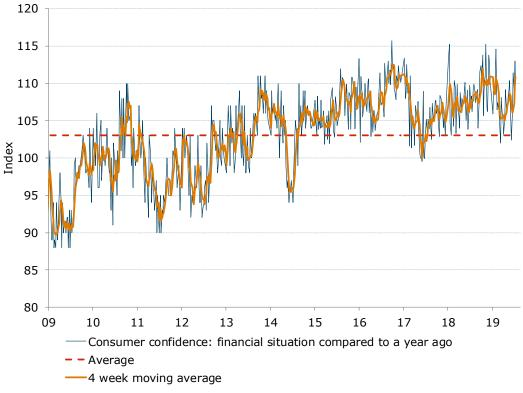


Figure 1. Both financial and economic conditions declined

Note: Financial conditions index is an average of 'financial situation compared to a year ago' and 'financial situation next year' sub-indices. Economic conditions index is an average of 'economic conditions in 12 months' and 'economic conditions in five years' sub-indices.





Source: ANZ-Roy Morgan

Source: ANZ-Roy Morgan



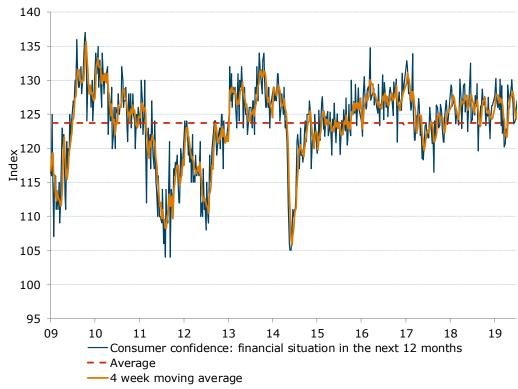


Figure 3. 'Future financial conditions' down by 1.5%

Source: ANZ-Roy Morgan

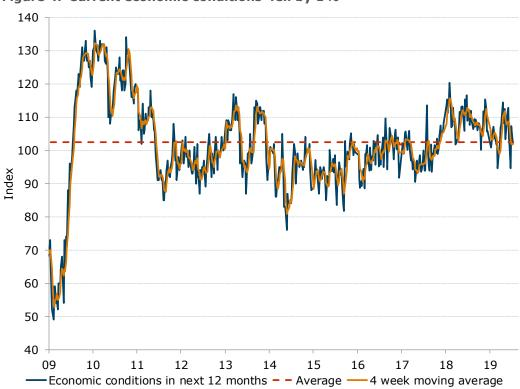


Figure 4. 'Current economic conditions' fell by 1%

Source: ANZ-Roy Morgan



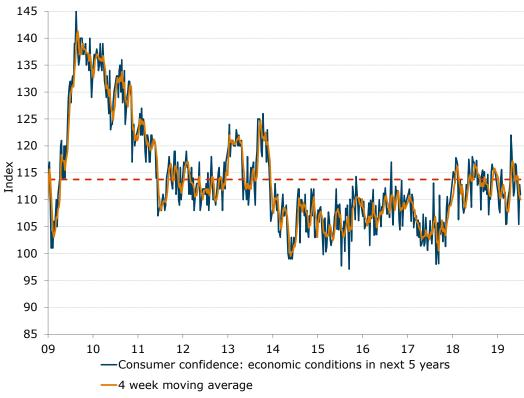
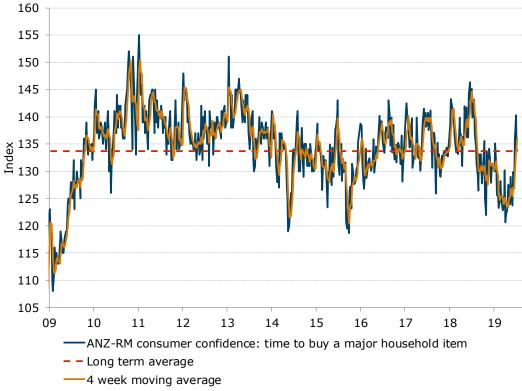


Figure 5. 'Future economic conditions' also fell by 2.6%

Source: ANZ-Roy Morgan

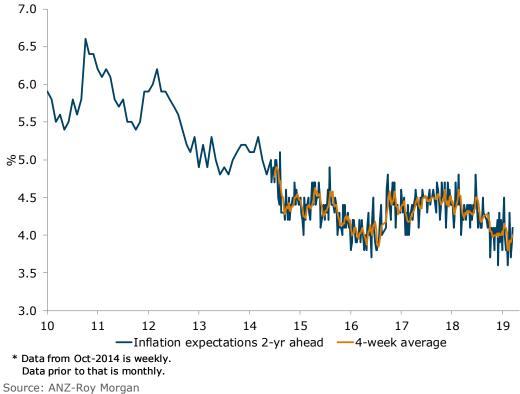




Source: ANZ-Roy Morgan









	Headline index Subindicies Inflatic							Inflation Expectations
	Last week	4-week moving average	1. Financial situation compared to a year ago	2. Financial situation next year	3. Economic conditions next year	4. Economic conditions next 5 years	5. Time to buy a major household item	6. Inflation expectations 2-year ahead (%)
Avg since	110		102	124	105		124	
2001 2011 avg	116 114	-	103 97	124 117	105 101	114 116	134 140	6.0
2012 avg	113	-	99	118	97	113	138	5.8
2013 avg	119	-	104	128	106	118	139	5.0
2014 avg 2015 avg	111 112	-	104 107	121 124	94 94	106 106	132 131	4.9 4.4
2016 avg	115	-	109	127	99	108	134	4.1
2017 avg	114	-	105	124	100	105	135	4.4
2018 avg 1-Apr-18	119 115.5	- 116.9	108 105.6	126 127.2	109 102.5	113 107.5	135 134.8	4.4 4.7
8-Apr-18	115.1	116.6	104.0	122.9	102.5	107.5	136.8	4.4
15-Apr-18	116.0	116.0	108.8	127.2	103.9	109.3	130.9	4.6
22-Apr-18 29-Apr-18	118.4 119.2	116.3 117.2	106.2 108.0	129.2 129.5	107.4 111.6	112.8 112.0	136.3 135.1	4.4 4.4
6-May-18	119.2	117.2	107.1	125.3	110.6	112.0	141.9	4.4
13-May-18	120.8	119.5	107.9	127.1	113.20	117.5	138.1	4.1
20-May-18	121.6	120.3 119.9	110.1	127.8	113.20	115.3	141.7 136.2	4.2 4.7
27-May-18 3-Jun-18	117.7 116.5	119.9	107.1 105.0	122.5 126.5	110.5 105.9	112.4 108.6	136.2	4.7
10-Jun-18	123.0	119.7	109.1	128.5	115.3	118.0	144.0	4.4
17-Jun-18	122.1	119.8	103.8	132.5	110.9	117.0	146.3	4.8
24-Jun-18 1-Jul-18	121.4 120.4	120.8 121.7	106.7 109.7	123.9 124.2	116.5 108.8	117.0 114.1	143.0 145.1	4.4 4.5
8-Jul-18	120.1	121.0	106.7	126.1	111.7	115.9	139.9	4.0
15-Jul-18	121.5	120.9	108.3	126.7	111.9	117.3	143.2	4.3
22-Jul-18 29-Jul-18	118.9 119.8	120.2 120.1	106.2 109.3	124.9 127.8	107.6 112.0	112.7 113.0	143.0 136.9	4.2 4.4
5-Aug-18	119.0	119.8	109.9	127.0	109.0	114.6	134.6	4.3
12-Aug-18	118.2	119.0	108.8	129.5	107.2	114.2	131.3	4.2
19-Aug-18 26-Aug-18	$114.1 \\ 116.5$	117.8 116.9	107.4 108.7	119.6 123.3	106.3 109.4	108.1 114.7	129.3 126.5	4.4 4.3
20-Aug-18 2-Sep-18	117.7	116.6	109.2	123.6	109.4	115.5	133.1	4.4
9-Sep-18	116.2	116.1	104.0	126.2	109.3	111.5	130.1	4.1
16-Sep-18	118.0	117.1	107.8	125.7	108.0	115.2	133.1	4.4
23-Sep-18 30-Sep-18	117.2 118.1	117.3 117.4	111.6 112.4	128.7 127.2	106.0 108.2	111.8 113.3	127.8 129.4	4.2 4.4
7-0ct-18	117.3	117.7	110.2	126.4	108.0	111.0	130.9	4.3
14-Oct-18	119.5	118.0	113.8	127.6	105.9	114.7	135.6	4.5
21-Oct-18 28-Oct-18	112.3 114.6	116.8 115.9	105.7 109.0	123.3 125.2	100.2 106.4	107.2 110.5	125.0 121.9	4.8 4.4
4-Nov-18	116.8	115.8	110.9	124.7	104.4	110.1	133.7	4.1
11-Nov-18	119.8	115.9	115.2	127.5	111.7	115.1	129.5	4.3
18-Nov-18 25-Nov-18	117.8 118.6	117.3 118.3	106.7 106.2	125.2 121.4	109.9 115.4	116.6 115.7	130.7 134.1	4.2 4.1
2-Dec-18	119.5	118.9	113.8	124.2	112.5	115.3	131.6	4.1
9-Dec-18	117.7	118.4	113.0	126.3	105.7	115.6	127.9	4.5
16-Dec-18 6-Jan-19	117.8 115.2	118.4 117.6	110.7 105.9	126.3 127.7	105.9 101.5	114.6 111.0	131.4 130.0	4.3 4.2
13-Jan-19	116.8	116.9	108.9	130.3	100.9	108.4	135.1	4.1
20-Jan-19	115.7	116.4	108.6	127.2	104.3	107.6	130.8	4.3
27-Jan-19 3-Feb-19	116.5 118.1	116.1 116.8	111.0 114.6	126.0 127.7	106.1 107.1	114.0 115.6	125.7 125.3	4.1 3.7
10-Feb-19	114.1	116.1	106.5	125.7	103.7	111.2	123.3	4.1
17-Feb-19	115.2	116.0	107.4	130.2	103.5	110.3	124.6	4.0
24-Feb-19 3-Mar-19	114.1 114.8	115.4 114.6	106.4 105.0	123.3 129.2	101.8 102.7	110.9 111.4	128.2 125.5	4.1 3.8
10-Mar-19	109.5	113.4	102.0	129.2	94.6	105.4	123.4	4.1
17-Mar-19	111.9	112.6	108.1	124.3	99.1	105.5	122.8	4.0
24-Mar-19	111.8	112.0	106.6	120.2	99.0	109.3	124.0	4.2 3.6
31-Mar-19 7-Apr-19	114.7 113.2	112.0 112.9	105.0 103.2	120.7 122.8	107.0 107.7	110.7 111.6	130.2 120.6	4.3
14-Apr-19	115.3	113.8	105.4	122.9	112.2	113.3	122.6	3.9
21-Apr-19	119.5	115.7	109.2	129.3	114.4	122.0	122.6	4.2
28-Apr-19 5-May-19	117.6 117.3	116.4 117.4	106.3 106.5	127.4 125.9	108.1 112.5	118.8 114.5	127.5 127.1	3.8 4.1
12-May-19	114.8	117.3	108.6	127.6	103.4	110.7	123.9	4.5
19-May-19	117.2	116.7	109.1	129.1	107.3	111.7	129.0	4.0
26-May-19 2-Jun-19	118.6 116.9	117.0 116.9	110.4 105.2	130.1 126.4	110.5 112.8	116.7 116.4	125.3 123.7	3.8 3.8
9-Jun-19	114.6	116.8	103.2	123.6	104.0	113.1	129.8	3.6
16-Jun-19	114.2	116.1	106.4	123.9	101.6	111.0	128.2	4.0
23-Jun-19 30-Jun-19	114.3 118.9	$115.0 \\ 115.5$	111.4 109.0	124.2 125.5	94.6 107.2	105.4 112.8	136.0 140.3	4.3 3.7
7-Jul-19	117.6	116.3	113.0	125.5	107.2	112.8	133.8	3.9
14-Jul-19	115.8	116.7	110.0	125.2	102.3	108.0	133.8	4.1
SOURCA! ANZ	-ROV Mora	an						

Table 1. ANZ-Roy Morgan Australian Consumer Confidence

Source: ANZ-Roy Morgan



[4 April 2019]

This publication is published by Australia and New Zealand Banking Group Limited ABN 11 005 357 522 ("ANZBGL") in Australia. This publication is intended as thought-leadership material. It is not published with the intention of providing any direct or indirect recommendations relating to any financial product, asset class or trading strategy. The information in this publication is not intended to influence any person to make a decision in relation to a financial product or class of financial products. It is general in nature and does not take account of the circumstances of any individual or class of individuals. Nothing in this publication constitutes a recommendation, solicitation or offer by ANZBGL or its branches or subsidiaries (collectively "ANZ") to you to acquire a product or service, or an offer by ANZ to provide you with other products or services. All information contained in this publication is based on information available at the time of publication. While this publication has been prepared in good faith, no representation, warranty, assurance or undertaking is or will be made, and no responsibility or liability is or will be accepted by ANZ in relation to the accuracy or completeness of this publication or the use of information contained in this publication. ANZ does not provide any financial, investment, legal or taxation advice in connection with this publication.